CORE A

PLEASE NOTE,
ALL INFORMATION PROVIDED IN THIS
BROCHURE IS PRELIMINARY ONLY.



A COLLECTION OF HIGH SPECIFICATION ONE, TWO AND THREE BEDROOM APARTMENTS





ENJOY EASY ACCESS TO LIFE'S ESSENTIALS IN THE

VILLAGE AND TRATHEN SQUARES

GREENWICH MILLENNIUM VILLAGE HAS BEEN CAREFULLY PLANNED TO PROVIDE **EVERYTHING A COMMUNITY NEEDS TO** THRIVE AND GROW.

That means convenient access to those day-to-day essentials, from shops, a school and a health centre to play areas and leisure facilities.

At the heart of the community is the Village Square; home to a convenience store, dry cleaners, pharmacy and hairdressing salon. There's also an Ayurvedic health and beauty spa with a vegetarian café. The new development of Trathen Square offers residents easy access to a Co-op, barbers and a pharmacy with even more commercial spaces planned in the future.

Greenwich Millennium Village residents get round-theclock support from our Concierge Service. On hand 24 hours a day, 365 days a year, the concierge team take in parcels, hold keys, provide advice or help in an emergency

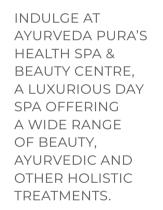






Repairs







DRY CLEANERS



SITUATED IN THE VILLAGE SOUARE IS CAFÉ PURA WHERE YOU CAN RECHARGE WITH REFRESHING TEA AND COFFEE, OR A LUNCH MADE WITH NOURISHING, ALL-NATURAL INGREDIENTS.

THE MILLENNIUM LEISURE PARK IS CLOSE AT HAND


A GREAT DESTINATION FOR CINEMA AND DINING.

Adjacent to Greenwich Millennium Village is the Millennium Leisure Park, which features a multiplex cinema with IMAX and a choice of restaurants, as well as an IKEA and DIY store.



















COMMUNITY ATTHE HEART

GREENWICH MILLENNIUM VILLAGE IS MORE THAN A PLACE TO SET UP HOME. IT'S A THRIVING, GROWING COMMUNITY WHERE PEOPLE PUT DOWN ROOTS, SOCIALISE, RAISE THEIR FAMILIES AND CELEBRATE MILESTONES.

With a calendar of seasonal events ranging from the popular Summer Fete held in Southern Park, craft workshops to Chinese New Year and Holi celebrations, there are plenty of opportunities to come together, get to know your neighbours and enjoy the very best that village life in this community has to offer.

This variety of events, along with local clubs are arranged by both residents and by the Greenwich Millennium Village Residents Association, who exist to represent local residents.














FROM CHILDCARE AT THREE MONTHS OLD TO THE GRANDEUR AND HISTORY OF JOHN ROAN AND THE UNIVERSITY OF GREENWICH. AT GREENWICH MILLENNIUM VILLAGE YOU'RE WELL LOCATED FOR EDUCATION.



MILLENNIUM MINIS

Offers childcare provision for children aged between three months and four years old. With a focus on creating a home-fromhome atmosphere, the team also promotes outdoor learning in the village's lovely open spaces.

3-11 -

MILLENNIUM PRIMARY*

Rated 'Outstanding' by Ofsted in 2015, Millennium Primary School caters for children between three and eleven. It's a welcoming, multi-cultural school with a warm and friendly ethos and a fantastic reputation for achieving excellent results.

* Please note admission to Millennium Primary School is subject to the admission criteria set out by the Royal Borough of Greenwich.



JOHN ROAN

At secondary level, the nearest school is the John Roan, a ten-minute drive from the Village. Dating back to 1677 and one of the oldest state schools in the country, it takes students through to sixth form level. Other options include the independent Blackheath High School and St Ursula's Convent.



THE UNIVERSITY OF GREENWICH

The University of Greenwich offers a wide range of academic and vocational courses at undergraduate and postgraduate levels, from humanities and engineering to media and the creative arts. Also within easy reach are London's many other world-class universities and colleges, from UCL to the LSE.

WESTERN PLAZA | GREENWICH MILLENNIUM VILLAGE 11

FOR LINKS TO LONDON & BEYOND

AT GREENWICH MILLENNIUM VILLAGE, YOU'RE ALWAYS WITHIN REACH OF LONDON'S THRIVING CENTRE, BUT YOU CAN ENJOY THE FREEDOM TO RELAX AND ENJOY LIFE AT YOUR OWN PACE, AWAY FROM THE HUSTLE AND BUSTLE.

From the ancient alleyways of the East End to the treelined towpaths along the Regents Canal and the quirky, multi-cultural vibe of Camden Market, you can soak up the city with ease. Visit Soho, Chinatown or Covent Garden, packed with a myriad collection of restaurants, cafés and bars.

Closer to home in Greenwich, there are summer concerts and plays at the park and Old Royal Naval College, as well as riverside arts, comedy festivals, music and shows at Greenwich Theatre and Greenwich Playhouse. After dark, choose from cinemas, contemporary restaurants, classic pubs and intimate bars.

North Greenwich station is less than 1 mile away, with fast connections to the city, including Canary Wharf, just 1 minute away* by tube. Stratford is accessible in 8 minutes* for rail services and Westfield shopping centre.

If you're keen to enjoy the water, why not cross the Thames on the Emirates Air Line cable car from the Greenwich Peninsula to the Royal Docks? With a journey of around 10 minutes*, it affords fantastic views of the River Thames. Alternatively, Thames Clipper services also run regularly from North Greenwich Pier to a range of destinations along the river, including Canary Wharf (20 minutes)*, London Bridge (35 minutes)* and Waterloo (55 minutes)*.

Greenwich Millennium Village is less than two miles* from the A2, linking you to the M20 and the M25, while London City Airport is just under 15 minutes away via the Jubilee Line and DLR from North Greenwich station.

Or leave the car at home - there are excellent local bus services, with stops conveniently located at the Village Square.





ESTERN PLAZA | GREENWICH MILLENNIUM VILLAGE



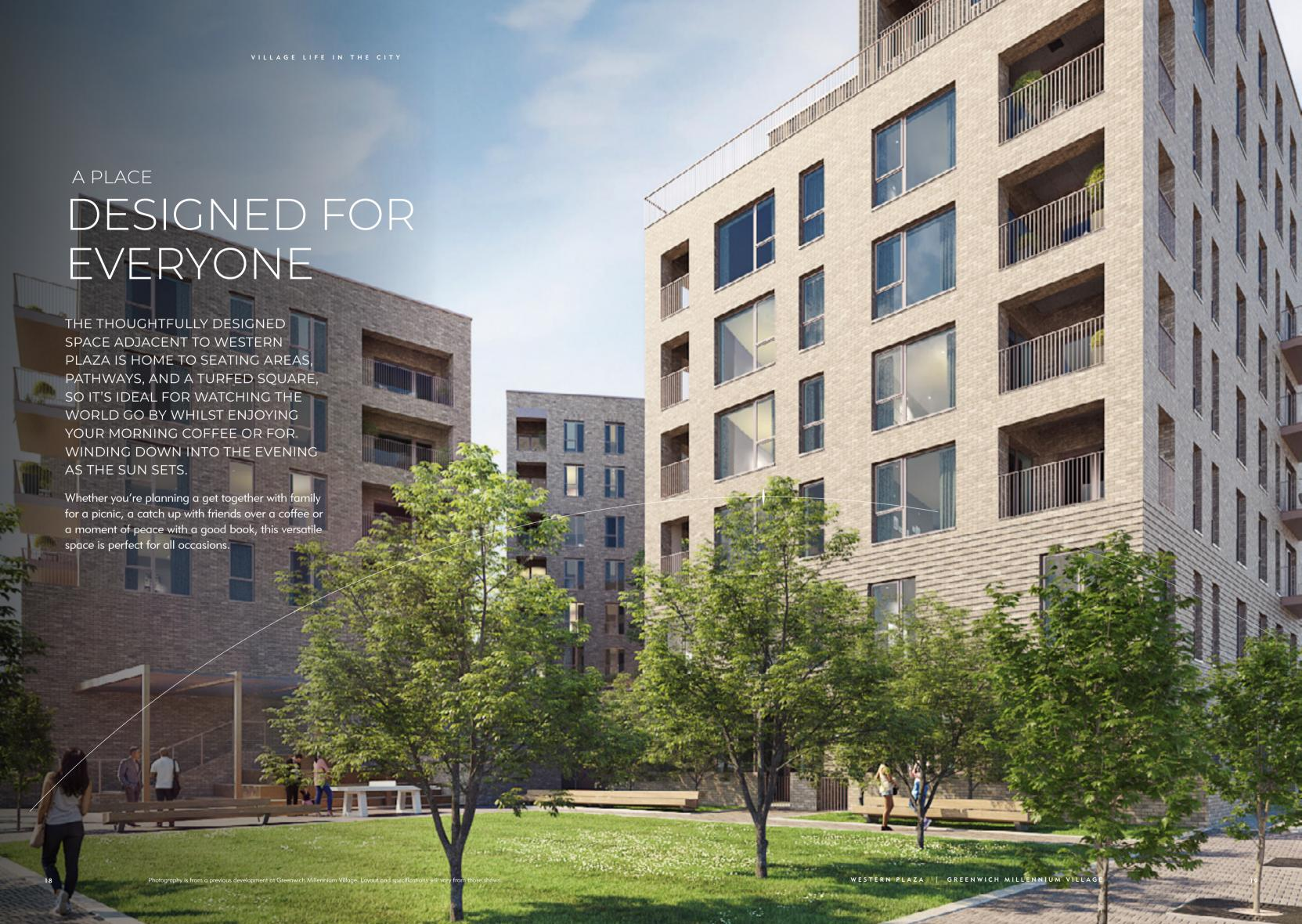


AT THE HEART OF A THRIVING COMMUNITY

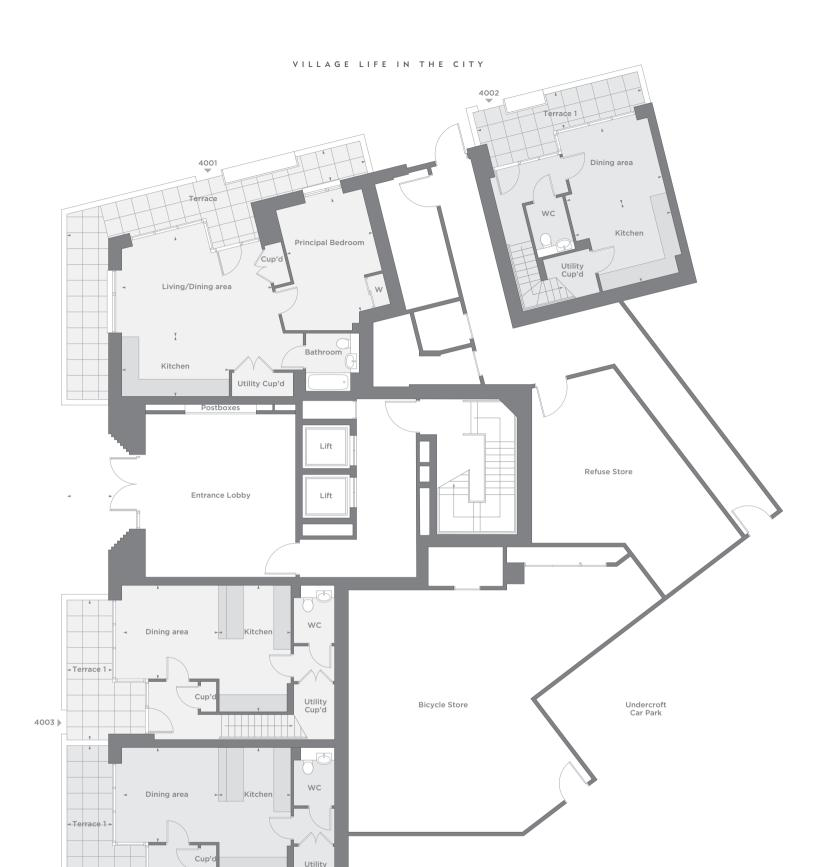
- WESTERN PLAZA
- EXISTING DEVELOPMENT
- FUTURE DEVELOPMENT
- 1. FOUR-ACRE ECOLOGY PARK
- 2. SWAN LAKE
- **3.** THE VILLAGE SQUARE INCLUDING AMENITIES
- 4. ECO PLAY PARK
- 5. SOUTHERN PARK
- 6. PRIMARY SCHOOL & HEALTH CENTRE
- 7. FUTURE DEVELOPMENT
- 8. ENERGY CENTRE
- 9. TRATHEN SQUARE
- 10. LATIMER SQUARE
- 11. NORTHERN SQUARE
- 12. NURSERY
- 13. COMMUNITY CENTRE AND CONCIERGE OFFICE

Please note the master plan is not to scale and is intended for illustrative purposes only. All landscaping shown is indicative and layouts are given as a guide only. Road and paving surface colours are indicative only.









22



4001 1 BEDROOM APARTMENT

LIVING AREA 5.69M X 3.89M

KITCHEN 4.07M X 2.39M

PRINCIPAL BEDROOM 4.49M X 3.35M

TOTAL INTERNAL AREA 61SQM / 656.6SQFT

TERRACE 11.43M X 1.27M

4002 3 BEDROOM MAISONETTE (LOWER)

KITCHEN 3.75M X 3.05M

DINING AREA 3.75M X 2.93M

TERRACE 1 6.42M X 1.27M

CONTINUED ON P25

4003 3 BEDROOM MAISONETTE (LOWER)

KITCHEN 4.79M X 2.75M

DINING AREA 3.66M X 3.55M

TERRACE 1 5.29M X 1.72M

CONTINUED ON P25

4004 3 BEDROOM MAISONETTE (LOWER)

KITCHEN 4.79M X 2.75M

DINING ROOM 3.66M X 3.58M

TERRACE 1 5.97M X 1.72M

CONTINUED ON P25

4005 3 BEDROOM MAISONETTE (LOWER)

KITCHEN 4.82M X 2.75M

DINING ROOM 3.66M X 3.48M

TERRACE 1 6.19M X 1.72M

CONTINUED ON P25



All room sizes are approximate showing maximum dimensions which have been taken into the kitchen units. Dimensions stated are within a tolerance of +/- 5%. Total internal area measurements exclude outdoor areas. They are to finished measurements and are not intended for carpet sizes or items of furniture. Greenwich Nillennium Village operates a policy of continuous product development and all room layouts may be subject to minor modifications. Kitchen, bathroom and utility layouts are indicative only, are subject to change and may differ to build. Please speak to a Sales Consultant for more information and individual plot details. The floor plans provided are intended to only give a general indication of the proposed floor layout, are not drawn to scale and are not intended to form part of any offer, contract, warranty or representation. Please note that all apartments shown are leasehold properties and are subject to ground rents and service charges. To find out about any additional charges relating to these homes please visit: greenwichmillenniumvillage.com.

KEY: W - Wardrobe



4002 3 BEDROOM MAISONETTE (UPPER)

LIVING ROOM 4.62M X 3.85M

PRINCIPAL BEDROOM 3.78M X 3.45M

BEDROOM 2 4.93M X 2.80M

BEDROOM 3 3.85M X 2.84M

TOTAL INTERNAL AREA

114.9SQM / 1236.8SQF

TERRACE 2 8.04M X 1.80M

4003 3 BEDROOM MAISONETTE (UPPER)

LIVING ROOM 5.61M X 3.44M

PRINCIPAL BEDROOM 3.75M X 3.00M

BEDROOM 2 5.16M X 2.74M

BEDROOM 3

4.71M X 2.30M

TOTAL INTERNAL AREA 131.7SQM / 1417.6SQFT

TERRACE 2 5.57M X 3.07M

4004 3 BEDROOM MAISONETTE (UPPER)

LIVING ROOM 5.61M X 3.44M

PRINCIPAL BEDROOM 3.75M X 3.00M

BEDROOM 2 5.16M X 2.74M

BEDROOM 3 4.71M X 2.30M

TOTAL INTERNAL AREA 131.8SQM / 1418.7SQFT

TERRACE 2 5.93M X 3.07M

4005 3 BEDROOM MAISONETTE (UPPER)

LIVING ROOM 5.61M X 3.47M

PRINCIPAL BEDROOM 3.75M X 3.00M

BEDROOM 2 5.16M X 2.77M

BEDROOM 3 4.71M X 2.30M

TOTAL INTERNAL AREA 132.2SQM / 1423SQFT

TERRACE 2 6.20M X 3.07M

4006 3 BEDROOM APARTMENT

LIVING / DINING AREA 4.09M X 3.87M

KITCHEN 6.43M X 2.31M

PRINCIPAL BEDROOM 3.34M X 3.49M

BEDROOM 2 3.69M X 3.55M

BEDROOM 3 3.27M X 2.65M

TOTAL INTERNAL AREA 95.7SQM / 1030.1SQFT

BALCONY 5.40M X 1.80M



All room sizes are approximate showing maximum dimensions which have been taken into the kitchen units. Dimensions stated are within a tolerance of +/- 5%. Total internal area measurements exclude outdoor areas. They are to finished measurements and are not intended for carpet sizes or items of furniture. Greenwich Millennium Village operates a policy of continuous product development and all room layouts may be subject to minor modifications. Kitchen, bathroom and utility layouts are indicative only, are subject to change and may differ to build. Please speak to a Sales Consultant for more information and individual plot details. The floor plans provided are intended to only give a general indication of the proposed floor layout, are not drawn to scale and are not intended to form part of any offer, contract, warranty or representation. Please note that all apartments shown are leasehold properties and are subject to ground rents and service charges. To find out about any additional charges relating to these homes please visit: greenwichmillenniumvillage.com.

Cup'd Utility Cup'd Cup'd 4006 Cup'd Void above Entrance Lobby Terrace 2 Principal Bedroom Living room Terrace 2 → Principal Bedroom Living room

Bedroom 2

24

WESTERN PLAZA | GREENWICH MILLENNIUM VILLAGE

Living room





4007 2 BEDROOM APARTMENT

LIVING / DINING AREA 4.42M X 3.97M

KITCHEN 3.71M X 2.89M

PRINCIPAL BEDROOM 3.49M X 3.28M

BEDROOM 2 3.53M X 3.29M

TOTAL INTERNAL AREA 80.8SQM / 869.7SQFT

BALCONY

4.00M X 1.80M

4008 2 BEDROOM APARTMENT

LIVING / DINING AREA 5.38M X 4.64M

KITCHEN 5.34M X 1.52M

BEDROOM 2

PRINCIPAL BEDROOM

3.74M X 2.86M

3.44M X 3.38M

TOTAL INTERNAL AREA

78SQM / 839.6SQFT BALCONY 4.00M X 1.80M

4009 1 BEDROOM APARTMENT

KITCHEN / LIVING / DINING AREA 5.84M X 4.10M

PRINCIPAL BEDROOM 4.39M X 4.13M

TOTAL INTERNAL AREA 56.6SQM / 609.2SQFT

BALCONY 3.00M X 1.79M

4010 2 BEDROOM APARTMENT

LIVING / DINING AREA 4.02M X 3.15M

KITCHEN 4.71M X 2.75M

PRINCIPAL BEDROOM 3.94M X 3.07M

BEDROOM 2 4.58M X 3.35M

TOTAL INTERNAL AREA 83.3SQM / 896.6SQFT

TERRACE 3.04M X 2.82M

4011 2 BEDROOM APARTMENT

LIVING / DINING AREA 4.29M X 3.66M

KITCHEN 3.30M X 3.14M

PRINCIPAL BEDROOM 4.97M X 3.20M

BEDROOM 2 3.80M X 3.14M

TOTAL INTERNAL AREA 82SQM / 882.6SQFT

BALCONY 4.00M X 1.80M

4012 2 BEDROOM APARTMENT

LIVING / DINING AREA 4.29M X 3.96M

KITCHEN 4.13M X 1.98M

PRINCIPAL BEDROOM 4.20M X 2.82M

BEDROOM 2 4.13M X 2.80M

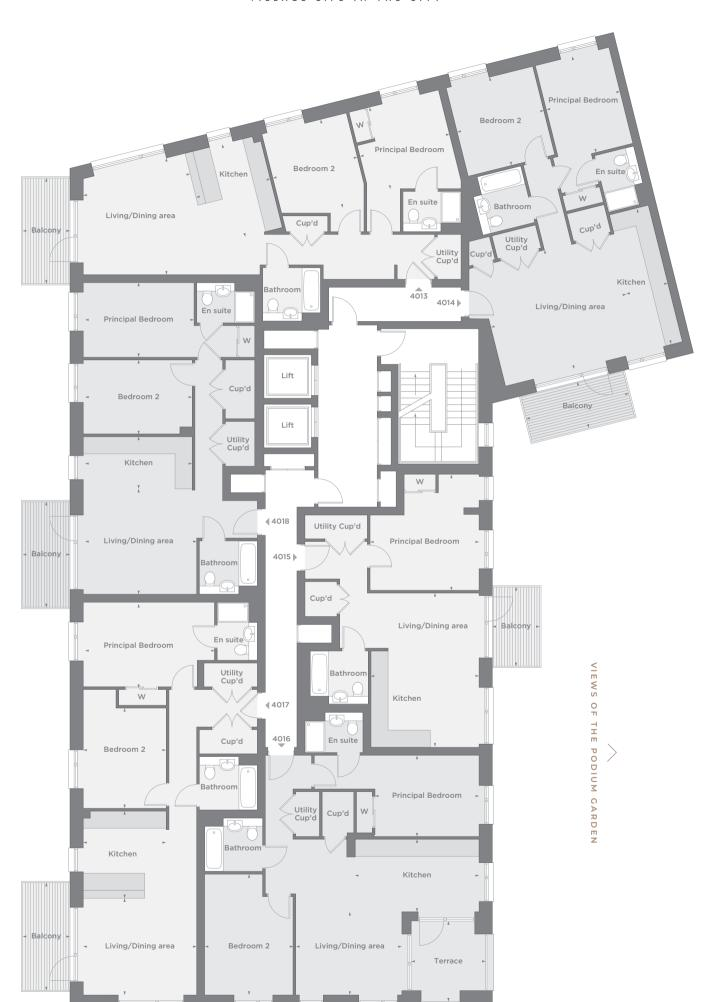
TOTAL INTERNAL AREA 75.4SQM / 811.6SQFT

BALCONY 4.00M X 1.80M



All room sizes are approximate showing maximum dimensions which have been taken into the kitchen units. Dimensions stated are within a tolerance of +/- 5%. Total internal area measurements exclude outdoor areas. They are to finished measurements and are not intended for carpet sizes or items of furniture. Greenwich Millennium Village operates a policy of continuous product development and all room layouts may be subject to minor modifications. Kitchen, bathroom and utility layouts are indicative only, are subject to change and may differ to build. Please speak to a Sales Consultant for more information and individual plot details. The floor plans provided are intended to only give a general indication of the proposed floor layout, are not drawn to scale and are not intended to form part of any offer, contract, warranty or representation. Please note that all apartments shown are leasehold properties and are subject to ground rents and service charges. To find out about any additional charges relating to these homes please visit: greenwichmillenniumvillage.com.





4013 2 BEDROOM APARTMENT

LIVING / DINING AREA 4.42M X 3.97M

KITCHEN

3.71M X 2.89M PRINCIPAL BEDROOM

3.49M X 3.28M BEDROOM 2

3.53M X 3.29M

TOTAL INTERNAL AREA

80.8SQM / 869.7SQFT

BALCONY 4.00M X 1.80M

4014 2 BEDROOM APARTMENT

LIVING / DINING AREA 5.38M X 4.64M

KITCHEN 5.34M X 1.52M

PRINCIPAL BEDROOM

3.74M X 2.86M BEDROOM 2

TOTAL INTERNAL AREA 78SQM / 839.6SQFT

BALCONY 4.00M X 1.80M

3.44M X 3.38M

4015 1 BEDROOM APARTMENT

KITCHEN / LIVING / DINING AREA 5.84M X 4.10M

PRINCIPAL BEDROOM 4.39M X 4.13M

TOTAL INTERNAL AREA 56.6SQM / 609.2SQFT

BALCONY 3.00M X 1.79M

4016 2 BEDROOM APARTMENT

LIVING / DINING AREA 4.02M X 3.15M

KITCHEN 4.71M X 2.75M

PRINCIPAL BEDROOM 3.94M X 3.07M

BEDROOM 2 4.58M X 3.35M

TOTAL INTERNAL AREA 83.3SQM / 896.6SQFT

TERRACE

3.04M X 2.82M

4017 2 BEDROOM APARTMENT

LIVING / DINING AREA 4.29M X 3.66M

KITCHEN 3.30M X 3.14M

PRINCIPAL BEDROOM 4.97M X 3.20M

BEDROOM 2 3.80M X 3.14M

TOTAL INTERNAL AREA

82SQM / 882.6SQFT

BALCONY 4.00M X 1.80M

4018 2 BEDROOM APARTMENT

LIVING / DINING AREA 4.29M X 3.99M

KITCHEN 4.13M X 1.97M

PRINCIPAL BEDROOM 4.20M X 2.82M

BEDROOM 2 4.13M X 2.80M

TOTAL INTERNAL AREA 75.4SQM / 811.6SQFT

BALCONY 4.00M X 1.80M



All room sizes are approximate showing maximum dimensions which have been taken into the kitchen units. Dimensions stated are within a tolerance of +/- 5%. Total internal area measurements exclude outdoor areas. They are to finished measurements and are not intended for carpet sizes or items of furniture. Greenwich Millennium Village operates a policy of continuous product development and all room layouts may be subject to minor modifications. Kitchen, bothroom and utility layouts are indicative only, are subject to change and may differ to build. Please speak to a Sales Consultant for more information and individual plot details. The floor plans provided are intended to only give a general indication of the proposed floor layout, are not drawn to scale and are not intended to form part of any offer, contract, warranty or representation. Please note that all apartments shown are leasehold properties and are subject to ground rents and service charges. To find out about any additional charges relating to these homes please visit: greenwichmillenniumvillage.com.





4019 2 BEDROOM APARTMENT

LIVING / DINING AREA 4.42M X 3.97M

KITCHEN 3.71M X 2.89M

PRINCIPAL BEDROOM

3.49M X 3.28M

BEDROOM 2 3.53M X 3.29M

TOTAL INTERNAL AREA 80.8SQM / 869.7SQFT

BALCONY

4.00M X 1.80M

4020 2 BEDROOM APARTMENT

LIVING / DINING AREA 5.38M X 4.64M

KITCHEN 5.34M X 1.52M

PRINCIPAL BEDROOM 3.74M X 2.86M

BEDROOM 2 3.44M X 3.38M

TOTAL INTERNAL AREA 78SQM / 839.6SQFT

BALCONY 4.00M X 1.80M

4021 1 BEDROOM APARTMENT

KITCHEN / LIVING / DINING AREA 5.83M X 4.21M

PRINCIPAL BEDROOM 4.39M X 4.13M

TOTAL INTERNAL AREA 56.6SQM / 609.2SQFT

BALCONY 3.00M X 1.79M

4022 2 BEDROOM APARTMENT

LIVING / DINING AREA 4.02M X 3.15M

KITCHEN 4.71M X 2.75M

PRINCIPAL BEDROOM 3.94M X 3.07M

BEDROOM 2 4.58M X 3.35M

TOTAL INTERNAL AREA 83.3SQM / 896.6SQFT

TERRACE 3.04M X 2.82M

4023 2 BEDROOM APARTMENT

LIVING / DINING AREA 4.29M X 3.66M

KITCHEN

PRINCIPAL BEDROOM 4.97M X 3.20M

BEDROOM 2 3.80M X 3.14M

3.30M X 3.14M

TOTAL INTERNAL AREA 82SQM / 882.6SQFT

BALCONY 4.00M X 1.80M

4024 2 BEDROOM APARTMENT

LIVING / DINING AREA 4.29M X 3.99M

KITCHEN 4.13M X 1.97M

PRINCIPAL BEDROOM 4.20M X 2.82M

BEDROOM 2 4.13M X 2.80M

TOTAL INTERNAL AREA 75.4SQM / 811.6SQFT

BALCONY 4.00M X 1.80M



All room sizes are approximate showing maximum dimensions which have been taken into the kitchen units. Dimensions stated are within a tolerance of +/- 5%. Total internal area measurements exclude outdoor areas. They are to finished measurements and are not intended for carpet sizes or items of furniture. Greenwich Millennium Village operates a policy of continuous product development and all room layouts may be subject to minor modifications. Kitchen, bathroom and utility layouts are indicative only, are subject to change and may differ to build. Please speak to a Sales Consultant for more information and individual plot details. The floor plans provided are intended to only give a general indication of the proposed floor layout, are not drawn to scale and are not intended to form part of any offer, contract, warranty or representation. Please note that all apartments shown are leasehold properties and are subject to ground rents and service charges. To find out about any additional charges relating to these homes please visit: greenwichmillenniumvillage.com.





4025 2 BEDROOM APARTMENT

LIVING / DINING AREA 4.42M X 3.97M

KITCHEN 2.80M X 3.39M

PRINCIPAL BEDROOM 3.49M X 3.49M

BEDROOM 2 3.93M X 3.39M

TOTAL INTERNAL AREA 82.5SQM / 888SQFT

BALCONY 4.00M X 1.80M

4026 1 BEDROOM APARTMENT

KITCHEN / LIVING / DINING AREA 5.84M X 4.10M

PRINCIPAL BEDROOM 4.39M X 4.13M

TOTAL INTERNAL AREA 56.6SQM / 609.2SQFT

BALCONY 3.00M X 1.79M

4027 2 BEDROOM APARTMENT

LIVING / DINING AREA 4.02M X 3.15M

KITCHEN 4.71M X 2.75M

PRINCIPAL BEDROOM 3.94M X 3.07M

BEDROOM 2

TOTAL INTERNAL AREA 83.3SQM / 896.6SQFT

TERRACE 3.04M X 2.82M

4.58M X 3.35M

4028 2 BEDROOM APARTMENT

LIVING / DINING AREA 4.29M X 3.66M

KITCHEN 3.30M X 3.14M

PRINCIPAL BEDROOM 4.97M X 3.20M

BEDROOM 2 3.80M X 3.14M

TOTAL INTERNAL AREA 82SQM / 882.6SQFT

BALCONY 4.00M X 1.80M

4029 2 BEDROOM APARTMENT

LIVING / DINING AREA 4.27M X 3.99M

KITCHEN 4.13M X 1.97M

PRINCIPAL BEDROOM 4.20M X 2.82M

BEDROOM 2 4.13M X 2.80M

TOTAL INTERNAL AREA 75.4SQM / 811.6SQFT

BALCONY 4.00M X 1.80M



All room sizes are approximate showing maximum dimensions which have been taken into the kitchen units. Dimensions stated are within a tolerance of +/- 5%. Total internal area measurements exclude outdoor areas. They are to finished measurements and are not intended for carpet sizes or items of furniture. Greenwich Millennium Village operates a policy of continuous product development and all room layouts may be subject to minor modifications. Kitchen, bothroom and utility layouts are indicative only, are subject to change and may differ to build. Please speak to a Sales Consultant for more information and individual plot details. The floor plans provided are intended to only give a general indication of the proposed floor layout, are not drawn to scale and are not intended to form part of any offer, contract, warranty or representation. Please note that all apartments shown are leasehold properties and are subject to ground rents and service charges. To find out about any additional charges relating to these homes please visit: greenwichmillenniumvillage.com.

KEY:

W - Wardrobe







4030 2 BEDROOM APARTMENT

LIVING / DINING AREA 4.52M X 3.56M

KITCHEN 3.12M X 2.80M

PRINCIPAL BEDROOM 5.12M X 3.12M

BEDROOM 2 3.96M X 3.37M

TOTAL INTERNAL AREA 77.1SQM / 829.9SQFT

TERRACE 3.48M X 2.11M **4031** 1 BEDROOM APARTMENT

KITCHEN / LIVING / DINING AREA 5.84M X 4.10M

PRINCIPAL BEDROOM 4.39M X 4.13M

TOTAL INTERNAL AREA 56.6SQM / 609.2SQFT

BALCONY 3.00M X 1.79M **4032** 2 BEDROOM APARTMENT

LIVING / DINING AREA 4.02M X 3.15M

KITCHEN 4.71M X 2.75M

PRINCIPAL BEDROOM 3.94M X 3.07M

BEDROOM 2 4.58M X 3.35M

TOTAL INTERNAL AREA 83.3SQM / 896.6SQFT

TERRACE 3.04M X 2.82M

4033 2 BEDROOM APARTMENT

LIVING / DINING AREA 4.29M X 3.66M

KITCHEN 3.30M X 3.14M

PRINCIPAL BEDROOM 4.97M X 3.20M

BEDROOM 2 3.80M X 3.14M

TOTAL INTERNAL AREA 82SQM / 882.6SQFT

BALCONY 4.00M X 1.80M

4034 2 BEDROOM

KITCHEN 4.13M X 1.97M

BEDROOM 2 4.13M X 2.80M

BALCONY 4.00M X 1.80M

APARTMENT LIVING / DINING AREA

4.29M X 3.99M

PRINCIPAL BEDROOM 4.20M X 3.08M

TOTAL INTERNAL AREA 77.1SQM / 829.9SQFT



KEY:

W - Wardrobe Cup'd - Cupboard

Utility Cup'd – Utility Cupboard

All room sizes are approximate showing maximum dimensions which have been taken into the kitchen units. Dimensions stated are within a tolerance of +/- 5%. Total internal area measurements exclude outdoor areas. They are to finished measurements and are not intended for carpet sizes or items of furniture. Greenwich

Millennium Village operates a policy of continuous product development and all room layouts may be subject to minor modifications. Kitchen, bothroom and utility layouts are indicative only, are subject to change and may differ to build. Please speak to a Sales Consultant for more information and individual plot details. The floor plans provided are intended to only give a general indication of the proposed floor layout, are not drawn to scale and are not intended to form part of any offer, contract, warranty or representation. Please note that all apartments shown are leasehold properties and are subject to ground rents and service charges. To find out about any additional charges relating to these homes please visit: greenwichmillenniumvillage.com.



4036 1 BEDROOM

KITCHEN / LIVING / DINING AREA



4035 2 BEDROOM APARTMENT

LIVING / DINING AREA 4.52M X 3.56M

KITCHEN 3.12M X 2.80M

PRINCIPAL BEDROOM 5.12M X 3.12M

BEDROOM 2 3.96M X 3.37M

TOTAL INTERNAL AREA 77.1SQM / 829.9SQFT

TERRACE 3.48M X 2.11M PRINCIPAL BEDROOM 4.39M X 4.13M

APARTMENT

5.84M X 4.10M

TOTAL INTERNAL AREA 56.6SQM / 609.2SQFT

BALCONY 3.00M X 1.79M **4037** 2 BEDROOM APARTMENT

LIVING AREA 4.02M X 3.15M

KITCHEN 4.71M X 2.74M

PRINCIPAL BEDROOM 3.94M X 3.07M

BEDROOM 2 4.58M X 3.35M

TOTAL INTERNAL AREA 83.3SQM / 896.6SQFT

TERRACE 3.04M X 2.82M

4038 2 BEDROOM APARTMENT

LIVING / DINING AREA 4.29M X 3.66M

KITCHEN 3.30M X 3.14M

PRINCIPAL BEDROOM 4.97M X 3.20M

BEDROOM 2 3.80M X 3.14M

TOTAL INTERNAL AREA 82SQM / 882.6SQFT

BALCONY 4.00M X 1.80M

4039 2 BEDROOM APARTMENT

LIVING / DINING AREA 4.29M X 3.99M

KITCHEN 4.13M X 1.97M

PRINCIPAL BEDROOM 4.20M X 3.08M

BEDROOM 2 4.13M X 2.80M

TOTAL INTERNAL AREA 77.1SQM / 829.9SQFT

BALCONY 4.00M X 1.80M



KEY: W - Wardrobe Cup'd - Cupboard

Utility Cup'd – Utility Cupboard

All room sizes are approximate showing maximum dimensions which have been taken into the kitchen units. Dimensions stated are within a tolerance of +/- 5%. Total internal area measurements exclude outdoor areas. They are to finished measurements and are not intended for carpet sizes or items of furniture. Greenwich

Millennium Village operates a policy of continuous product development and all room layouts may be subject to minor modifications. Kitchen, bothroom and utility layouts are indicative only, are subject to change and may differ to build. Please speak to a Sales Consultant for more information and individual plot details. The floor plans provided are intended to only give a general indication of the proposed floor layout, are not drawn to scale and are not intended to form part of any offer, contract, warranty or representation. Please note that all apartments shown are leasehold properties and are subject to ground rents and service charges. To find out about any additional charges relating to these homes please visit: greenwichmillenniumvillage.com.

SPECIFICATION

KITCHEN

- Individually designed, contemporary-style kitchen
- Stone worktop with matching upstand
- Stone splashback behind hob
- Under-mounted sink with mixer tap
- Single multifunctional oven
- Induction hob with four rings and extractor hood (integrated extractor where hob is on breakfast bar)
- Integrated combination microwave
- Integrated dishwasher
- Integrated fridge/freezer
- Free-standing washer/dryer fitted within hall cupboard
- Integrated recycling bins provided
- Recessed downlighters

LIVING SPACES

- Recessed downlighters
- Lighting provided to outside space/balcony
- Pendant lighting in bedrooms
- Fitted wardrobe to principal bedrooms
- All homes designed to ensure good daylight to liveable spaces
- Underfloor heating to all homes



BATHROOM

- Contemporary white sanitaryware with chrome mixer taps
- Contemporary semi-recessed white hand basin
- Back to wall WC with soft-close seat
- Bath with tiled bath panel and screen
- Over bath shower head and shower handset with thermostatic mixer
- Mirrored, lit vanity unit with in built shaver socket
- Heated chrome towel rail
- Full-height tiling to the area around the bath. Half height tiling to all other sanitaryware walls
- Recessed downlighters

EN SUITE*

(WHERE APPLICABLE)

- Contemporary white sanitaryware with chrome mixer taps
- Contemporary semi-recessed white hand basin
- Back to wall WC with soft close seat
- Shower head and shower handset
- with thermostatic mixer and tray

 Sliding door to shower enclosure
- Mirror
- Heated chrome towel rail



- Full-height tiling to the area around the shower.
 Half height tiling to all other sanitaryware walls
- Shaver point
- Recessed downlighters

GENERAL FINISHES

- Entrance door with multipoint locking
- Chrome-finished door furniture on all internal doors
- Walls and ceilings painted in matt pure white
- All internal doors painted white with matching skirtings and architraves

FLOORING

- Porcelain floor tiling to bathroom and en suite (where applicable)
- Engineered timber flooring in hallways, living areas and kitchens
- Carpet to bedrooms

ELECTRICAL

- White plug sockets, some with USB ports (locations may vary)
- Low-energy light fittings throughout
- Pendant lighting to bedrooms
- Downlighters to living areas, bathrooms and en suites (where applicable)
- Underfloor heating to all homes
- Smoke alarms and heat detectors positioned where required throughout



HOME ENTERTAINMENT

- Fibre at Greenwich Millennium
 Village is currently by Open
 Fibre Network Limited (OFNL),
 who specialise in fibre to home
 broadband; the fastest type
 of connection in the UK. This
 network will provide voice,
 broadband and television to
 your new home. Please speak
 to a Sales Consultant for more
 information on residential service
 providers.
- Wiring for TV and SKY Q to each home (subscriptions required, please note that this MUST be done through the fibre supplier)

COMMUNAL AREAS

- Access to ground floor lobby area (property dependent)
- Access to communal roof terrace (property dependent)

- Lifts feature stainless steel mirrors and tiled floors to coordinate with the lobby
- Secure built-in letter boxes
- Secure entry system

SECURITY

- A vandal resistant audio visual door entry system provided within the hallway of each apartment, linked to main entrance doors (property dependent)
- Fob access control to all communal doors, stairs and lift
- The development complies with Secure By Design

ECO-CREDENTIALS

All homes have been rated as a Code Level 4 for Sustainable Homes. A range of passive and active energy management measures will be incorporated.

These will include a Mechanical Ventilation and Heat Recovery System, composite windows, high-performance glazing including triple glazing to some properties, high levels of thermal insulation and air tightness to improve the buildings' fabric efficiency.*

Energy display devices for electricity will be installed in each home, enabling purchasers to gain a better understanding of energy consumption and help reduce energy use. With all the homes designed to meet the Lifetime Homes criteria, low U-value building materials have been used, exterior low-energy light fittings used with daylight sensing, dedicated secure cycling spaces and electric vehicle charging points - the entire development is designed with environmental sustainability at the forefront.

Greenwich Millennium Village adheres to our 5 star commitment and the New Homes Quality Code for Home Builders. Copies of the New Homes Quality Code are available from the Marketing Suite and will also be provided upon reservation. For more information, please visit www.nhqb.org.uk

*Please speak to a Sales Consultant for further details. These particulars should be treated as general guidance only and should not be relied upon as statements or representations of fact. We operate a policy of continual product development and individual features may vary We recommend intending purchasers satisfy themselves, by personal inspection or otherwise, as to the correctness of these particulars.

Greenwich Millennium Village Ltd reserves the right to amend specifications as necessary and may vary from that shown.



THE TEAMS ARE WORKING TO ACHIEVE ONE COMMON GOAL: TO ENSURE THAT YOU ARE SATISFIED AND HAPPY WITH YOUR NEW GREENWICH MILLENNIUM VILLAGE HOME FROM THE MOMENT THAT YOU MAKE YOUR RESERVATION, TO THE DAY YOU MOVE IN AND BEYOND.

No matter whom you are dealing with, or what gueries, questions or complaints you may have, you can be confident that our people and procedures will adhere to our 5 star commitment and the New Homes Quality Code for Home Builders.

Copies of the 'New Homes Quality Code' are available from our sales offices and via our website; a copy (also identifying where further guidance can be found) will always be provided to you upon reservation.

Our customer service begins at the outset, with our trained Sales Consultants who offer guidance on the legal process involved in buying a home and help with arranging mortgage finance through independent financial consultants.

Every home at Greenwich Millennium Village carries our commitment to quality and improvement. All of our homes are protected by a 10 year warranty New Homes warranty from Premier Guarantee.

A New Homes Warranty provides you with protection against structural faults, or 'defects', which could occur in the structure of your new home. These include faults in your walls, floors, roof or foundations. These faults can be extremely expensive to fix so having adequate insurance protection in place is hugely important.

The policy is made up of 2 elements:

- 1. For the first 2 years of owning a new home, the customer has the benefit of a Builder Warranty, during this time should a defect occur to the new home caused by faulty workmanship or materials, Greenwich Millennium Village will aim to put it right.
- 2. From year 3 to 10, the Premier Guarantee cover is applied. The policy documents given to customers relating to their home provides full of the insurance policy.

Further information can be found at www.premierguarantee.co.uk/homeowners

Further information on the Code, which gives protection and rights to purchasers of new homes, can be found at www.nhgb.org.uk



Replacing a previous owner's

idea of 'interior design' can be a

On the other hand, move into a

brand new home at Greenwich

Millennium Village and you have

the perfect blank canvas to make

your home your own.

costly and time-consuming process.

NO NASTY **SURPRISES**

Buy a new home at Greenwich Millennium Village and there'll be no nasty surprises or extra maintenance costs waiting for you, plus you'll have the peace of mind of a 10 year Premier Guarantee. Buy a second-hand home and who knows what you could be faced with. BUILDING A BETTER **FUTURE**

We create eco-friendly and sustainable homes in the best locations. Our outstanding range of new homes are designed for modern living with lower environmental impact and running costs and low maintenance. These provide compelling reasons to choose a new home at Greenwich Millennium Village.



AN AWARD WINNING TEAM

COUNTRYSIDE HOMES IS PART OF VISTRY GROUP, THE UK'S LEADING PROVIDER OF AFFORDABLE MIXED TENURE HOMES.



BEAULIEU GATE . CHELMSFORD



AURA · CAMBRIDGE

All Countryside Homes developments carry a signature style and character, designed for the way people live today with materials that reflect a total commitment to quality.

Their exacting standards and sustainable credentials combine to create places that will stand the test of time.

They also hold the 5 Star rating from the Home Builders Federation, recognising the highest build quality standards, as well as clear commitment to customer service.

From the character of the homes built to the planning of environments and the unique detailing of the landscape, Countryside Home's approach to place making results in places where people feel at home, providing a greater sense of belonging, community spirit and quality of life for everyone who lives in and around their developments.

POSTMARK LONDON • FARRINGDON WC1



Taylor Wimpey

TAYLOR WIMPEY LONDON IS PART OF ONE OF THE LARGEST RESIDENTIAL DEVELOPERS IN THE UK, THE FTSE 100-LISTED TAYLOR WIMPEY PLC.

The specialist division takes a bespoke approach to create distinctive, high-quality properties and places in London locations that truly stand out from the crowd.

While every development in the portfolio is unique, all share the same ideals of expert design, high-quality craftsmanship, practicality and investment security. And all come with the quarantee of excellent customer service.

SUPPORTED BY

MAYOR OF LONDON

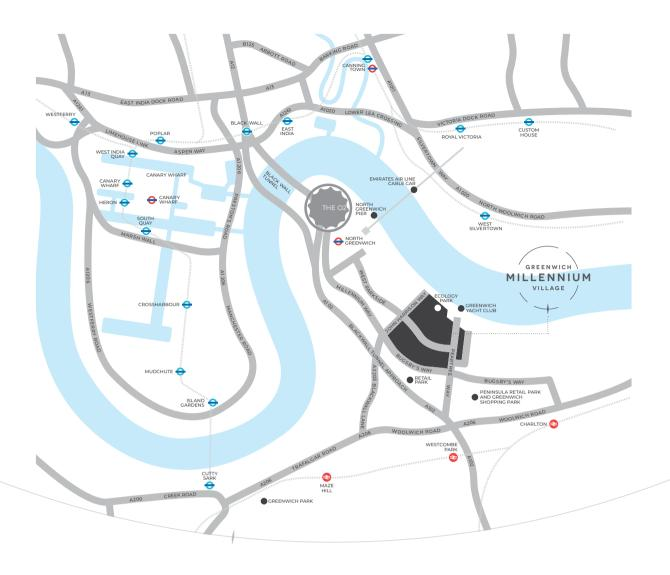
THE HOUSING AND LAND
DIRECTORATE IS RESPONSIBLE FOR
THE MAYOR'S PLANS TO DELIVER
NEW AND IMPROVED HOMES AND
STRONG COMMUNITIES.

Working closely with boroughs and partners, we manage the Mayor's housing investment programmes and land and property assets to support the building of affordable homes, job creation and regeneration.



THE DENIZEN • CITY OF LONDON ECT

VILLAGE LIFE IN THE CITY



HOW TO FIND US

BY RAIL:

North Greenwich station, on the Jubilee Line, is 0.7 miles from Greenwich Millennium Village. Exit the station and, at the roundabout, take the first exit onto Edmund Halley Way. Turn right onto West Parkside. After half a mile, turn left for Greenwich Millennium Village and follow signs to the Marketing Suite.

BY CAR:

The best approach from the south is via the A102, which connects to the A2 Rochester Way Relief Road, linking to the M2, the M25 and the M20. From the north, use the Blackwall Tunnel from the East India Dock Road.

BY FERRY:

The Thames Clippers ferry serves North Greenwich Pier. Head west from the pier towards the O2. After 0.1 miles, turn left, with the O2 on your right-hand side. After 0.2 miles, take a sharp left. Turn left again, then right towards Edmund Halley Way. Turn right again and, at the roundabout take the first exit onto Edmund Halley Way. Turn right onto West Parkside. After half a mile, turn left for Greenwich Millennium Village and follow signs to the Marketing Suite.

BY CABLE CAR:

The Emirates Air Line is 0.7 miles from Greenwich Millennium Village. Depart on East Parkside. Turn left onto West Parkside. After half a mile, turn left for Greenwich Millennium Village and follow signs to the Marketing Suite.

WESTERN PLAZA.
OFF WEST PARKSIDE,
GREENWICH,
LONDON,
SE10 OWG

O20 8023 8040

VISIT
GREENWICHMILLENNIUMVILLAGE.CO.UK

MARKETING SUITE OPEN DAILY 10AM TO 5PM Greenwich Millennium Village Ltd is a collaboration between Countryside Homes (part of Vistry Group) and Taylor Wimpey Developments Ltd.
The site is being developed by Greenwich Millennium Village Ltd in association with Mayor of London.

The particulars outlined in this brochure should be treated as general guidance only and should not be relied upon as statements or representations of fact. We operate a policy of continual product development and individual features may vary. We recommend intending purchasers satisfy themselves, by personal inspection or otherwise, as to the correctness of these particulars. Greenwich Millennium Village Ltd reserves the right to amend specifications as necessary.

Some photography is from previous developments. Some images are computer generated and may be subject to change.

All room sizes are approximate showing maximum dimensions which have been taken into the kitchen units. Dimensions stated are within a tolerance of +/5%. Total internal area measurement excludes outdoor areas. They are to finished measurements and are not intended for carpet sizes or items of furniture.

Do not use these measurements for carpet sizes, appliance spaces or items of furniture. The floor plans provided are intended to only give a general indication of the proposed floor layout, are not drawn to scale and are not intended to form part of any offer, contract, warranty or representation. They must not be relied upon as a statement or representation of fact. Kitchen, bathroom and utility layouts are indicative only, are subject to change and may differ to build.

Specific plot sizes and layouts may vary within the same unit type. Window sizes may vary. Greenwich Millennium Village operates a policy of continuous product development and all room layouts may be subject to minor modifications. Please speak to a Sales Consultant for more information and individual plot details. Please note, delivery of block is subject to build phasing and as such some facilities may not be available at point of exchange, including but not exclusively to, recreational facilities, internal parking, external amenity spaces and resident's concierge.

Please note that all apartments shown are leasehold properties and are subject to ground rents and service charge. To find out about any additional charges relating to these homes please visit: greenwichmillenniumvillage.co.ul





